

## LZCK-55

### 0.5S OUTDOOR IP67 CLAMP SPLIT CORE CURRENT TRANSFORMER

The Model LZCK-55 split core ct is a 55mm core diameter outdoor split core current transformer. Some clients also called it as outdoor TTCC. Due to its accuracy can be 0.5s and its IP67 protection degree level ,this current transformer is widely used together with energy meters for measurement in power utilties. Also this current transformer can be used in outdoor distribution power transformer monitor system.

The semicircular ring core and secondary windings are vacuum poured by insulated resin. Besides infront using field, this model can be used both for measurement and microcomputer protection of electrical equipment in 11KV and 35KV AC power system.

All of our current transformers are strictly comply IEC60044-1, IEC 61869-2, NTC 2205, GB1208-2006, ANSI/IEEE C57.13.

### **Features**

- 1. IP67 level outdoor;
- 2. Support Dual Ratio;
- 3. High precision 0.5s;
- 4. Support install Seals;
- 5. Holding wire diameter: φ55mm;
- 6. Easily installation with electricity;
- 7. Measurement range 0-1000A AC;
- 8. Secondary windings are vacuum poured by insulated resin;
- 9. IEC60044-1, IEC 61869-2, , NTC 2205, GB1208-2006, ANSI/IEEE C57.13;
- 10. 100/5A, 200/5A, 300/5A, 400/5A, 500/5A, 600/5A, 750/5A, 800/5A, 1000/5A;

## **Application**

- 1. Energy meter;
- 3. Meter tester;
- 5. Load monitoring;
- 7. Power Quality Analyzer;

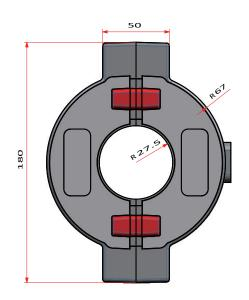
Distribution Power transformer monitor system;

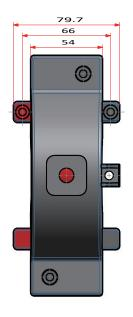
- 2. Power Meter:
- 4. MV switchgears;
- 6. Distribution boxes;
- 8. Low voltage metering system;

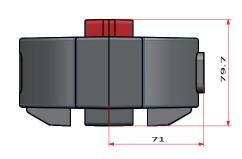




# **Outline drawing**







### **Parameters**

Technical parameters	
Standards	IEC60044-1; IEC 61869-2; NTC 2205; GB1208-2006;
	ANSI/IEEE C57.13
Accuracy Class	0.5S, 0.5%, 1%, 3%
Range of primary rated current	100-1000A
Range of Rated load	≤10VA
Rated frequency	50/60Hz
Rated secondary current	5A or 1A
Rated short-time thermal current	40kA, 1S
Rated continuous thermal current	150%l1n
Secondary winding power frequency withstand voltage	3kV, 1min
Safety Factor Rating	(FS) <10
Output signal	1A, 5A, 333mV, 1V or 5V(customized)
Safety	CAT IV 600V IEC/EN 61010-1
Insulation Class	E

Flame retardant ABS and UV plastic shell inside, jaw waterproof apron.

Mechanical parameters	
Aperture (mm)	Φ55
Dimensions (W×D×H) (mm)	180×138×52
Weight (kg)	2
Length of Cable	2.5 M(standard), 5M, 10M or customized



Mechanical parameters - continued	
Cable information	2*16AWG, Voltage: 400/720V, outdoor+UV
Color	Orange, black or customized
Working conditions	
Operating temperature	-40°C to +70°C
Storage temperature	-40°C to +70°C
Ingress Protection	IP67
Environment	outdoors or indoors
The Height of above sea level	0- 3000m
Conditions	No existence of severely begrimed, erosive and radioactive gas in the air. Continuous working under the rated current is allowed.
GFUVE company provide outdoor split core c	t scheme design customized services!

## **Technical Data**

Туре	LZCK-55(2.5m cable)				
Purpose	Measuring current transformer				
Ratio	Accuracy class and rated load(VA)				
I <sub>1</sub> /I <sub>2</sub>	0.5S	0.5	1	3	
100/1		0.1	1	2.5	
150/1		0.1	1	2.5	
200/1	1	2.5	2.5	2.5	
250/1	1	2.5	2.5	2.5	
300/1	1	2.5	2.5	2.5	
400/1	2.5	2.5	2.5	2.5	
500/1	2.5	2.5	5	5	
600/1	2.5	2.5	5	5	
800/1	2.5	2.5	5	5	
1000/1	2.5	2.5	5	5	
100/5			2.5	2.5	
150/5			2.5	2.5	
200/5	2.5	2.5	5	5	
250/5	2.5	2.5	5	5	
300/5	5	5	5	5	
400/5	5	10	10	10	
500/5	5	10	10	10	
600/5	5	10	10	10	
800/5	5	10	10	10	
1000/5	5	10	10	10	



## **Selection Guide**

Model	Primary rated current	Rated load	Aperture (mm)	Description (mm)	Weight (kg)
LZCK-36	100-600A	≤10VA	Ф36	128×120×85.5	1.25
LZCK-55	100-1000A	≤10VA	Ф55	180×138×52	2
LZCK-80	100-2000A	≤10VA	Ф80	172×164×85.5	2.5
LZCK-120	100-3000A	≤20VA	Ф120	210×205×85.5	3.2
LMCK185-10	300-5000A	≤25VA	Ф185	350×283×55	4.5